For Research Use Only

## PE Anti-Human CD72 Rabbit Recombinant Antibody

Catalog Number: PE-98090



**Basic Information** 

Catalog Number:

PE-98090

Size:

100tests, 5 ul/test

Source: Rabbit

Isotype: IgG GenBank Accession Number:

GeneID (NCBI):

defield (NCBI).

BC030227

UNIPROT ID:

P21854 Full Name:

CD72 molecule Calculated MW:

359 aa, 40 kDa

Purification Method:

Protein A purification

CloneNo.: 241300C1

Excitation/Emission maxima

wavelengths:

496 nm, 565 nm / 578 nm

**Applications** 

**Tested Applications:** 

FC

Species Specificity:

human

**Background Information** 

CD72 is a type II transmembrane glycoprotein of 39-45 kDa and is expressed as a disulphide-linked homodimer (PMID: 1711157). CD72 is a pan B-cell marker covering the full range of differentiation from the very early stages of B cells to mature surface Ig+ B cells (PMID: 1384316). It is expressed in all stages of B cell development except plasma cells. CD72 is also expressed by dendritic cells, tissue macrophages in the red pulp of the spleen and von Kupffer cells in the liver (PMID: 8561576; 1384316). CD72 is the ligand for CD5 (PMID: 1711157). CD72 is a negative regulator of BCR signaling (PMID: 9590210). Interaction of CD100 with CD72 strictly tunes the strength of BCR signals and is essential for maintaining immunological homeostasis as well as generating a proper immune response (PMID: 16113236).

Storage


Storage:


Store at 2-8°C. Avoid exposure to light. Stable for one year after shipment.

Storage Buffer:

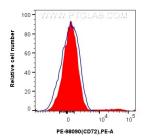
PBS with 0.09% sodium azide and 0.5% BSA.

## Selected Validation Data





1x10^6 human PBMCs were surface stained with CoraLite® Plus 647 Anti-Human CD19 (4G7) Mouse IgG2a Recombinant Antibody (CL647-65562, Clone: 4G7) and 5 ul PE Anti-Human CD72 Rabbit RecAb (PE-98090, Clone:241300C1) or PE Rabbit IgG Isotype Control RecAb (PE-98136, Clone: 240953C9). Cells were not fixed.



1x10^6 human PBMCs were surface stained with 5 ul PE Anti-Human CD72 Rabbit RecAb (PE-98090, Clone: 241300C1) (red) or PE Rabbit IgG Isotype Control RecAb (PE-98136, Clone: 240953C9) (blue). Cells were not fixed.