For Research Use Only

CA9 Recombinant Matched Antibody Pair, PBS Only



Catalog Number: MP01136-1

Capture Antibody Information

Catalog Number: Clone ID: 84233-3-PBS 241573G5 Reactivity: Host: Rabbit

Isotype Immunogen Catalog Number:

IgG Ag36941

Purification Method: Protein A purification Conjugate: Unconjugated Full name:

carbonic anhydrase IX

Gene ID: 768

Conjugate:

Full name:

Unconjugated

carbonic anhydrase IX

Detection Antibody Information

Catalog Number: Clone ID: 84233-5-PBS 241573G11 Host: Reactivity: Rabbit human

Isotype: GenBank: Gene ID: BC014950 768 IgG

human

Purification Method: Immunogen Catalog Number:

Protein A purification Ag36941

Applications

Tested Applications:

Cytometric bead array, Sandwich

ELISA

0.313-20 ng/mL (Cytometric Bead 15.6-1000 pg/mL (Sandwich ELISA)

Recommended Dilutions:

It is recommended that this reagent should be titrated in each testing system to obtain optimal results.

Product Information

MP01136-1 targets CA9 in immunoassays as a matched antibody pair. Validated in Cytometric bead array, Sandwich ELISA.

Capture antibody: CA9 Recombinant antibody, PBS Only (Capture) 84233-3-PBS (241573G5). 100 µg. Concentration 1 mgl/ml.

Detection antibody: CA9 Recombinant antibody, PBS Only (Detector) 84233-5-PBS (241573G11). 100 µg. Concentration 1 mgl/ml.

Alternative CA9 matched antibody pairs: MP01136-2, MP01136-3, MP50143-1, MP50143-2

Unconjugated rabbit recombinant monoclonal antibody pair in PBS only storage buffer at a concentration of 1 mg/mL, ready for conjugation. Created using Proteintech's proprietary in-house recombinant technology. Recombinant production enables unrivalled batch-to-batch consistency, easy scale-up, and future security of supply.


Matched antibody pairs are designed for use in a variety of assays and platforms that require matched antibody

Antibody use should be optimized for each application and assay.

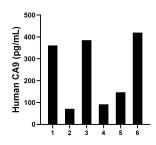
Storage

Storage: Store at -80°C. Storage buffer: PBS only

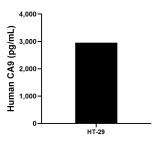
Selected Validation Data



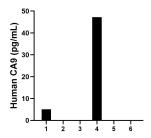
Sandwich ELISA standard curve of MP01136-1, Human CA9 Recombinant Matched Antibody Pair-PBS only. 84233-3-PBS was coated to a plate as the capture antibody and incubated with serial dilutions of standard Ag36941. 84233-5-PBS was HRP conjugated as the detection antibody. Range: 15.6-1000 pg/mL



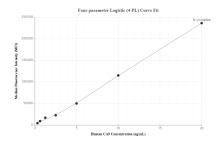
Serum of six individual healthy human donors was measured. The CA9 concentration of detected samples was determined to be 246.1 pg/mL with a range of 71.5-420.1 pg/mL



HT-29 were cultured in DMEM supplemented with 10% fetal bovine serum, 2.5 mM L-glutamine, 100 U/mL penicillin, and 100 µg/mL streptomycin sulfate. An aliquot of the cell culture supernate was removed, assayed for human CA9, and measured 2,951.1 pg/mL.



Urine of six individual healthy human donors was measured. Five measured less than the lowest human CA9 standard, 15.6 pg/mL. One sample read 47.2 pg/mL



Cytometric bead array standard curve of MP01136-1, CA9 Recombinant Matched Antibody Pair, PBS Only. Capture antibody: 84233-3-PBS. Detection antibody: 84233-5-PBS. Standard: Ag36941. Range: 0.313-20 ng/mL