For Research Use Only

## Synaptophysin Recombinant Matched Antibody Pair, PBS Only



Catalog Number: MP00345-4

Capture Antibody Information Catalog Number: Clone ID: 82900-8-PBS 240162E8
Host: Reactivity: Rabbit human

Isotype:Immunogen Catalog Number:Gene ID:IgGAg117816855

Purification Method: Protein A purification

Detection Antibody Information Catalog Number: Clone ID: Conjugate: 82900-4-PBS 240162C3 Unconjugated Host: Reactivity: Full name: Rabbit human synaptophysin Isotype: GenBank: Gene ID: IgG BC064550 6855

Purification Method: Immunogen Catalog Number:

Protein A purification Ag11781

**Applications** 

Tested Applications:

Sandwich ELISA 0.313-20 ng/mL (Sandwich ELISA)

Recommended Dilutions:

Conjugate:

Full name:

Unconjugated

synaptophysin

It is recommended that this reagent should be titrated in each testing system to obtain optimal results.

## **Product Information**

MP00345-4 targets Synaptophysin in immunoassays as a matched antibody pair. Validated in Sandwich ELISA.

Capture antibody: Synaptophysin Recombinant antibody, PBS Only (Capture) 82900-8-PBS (240162E8). 100 µg. Concentration 1 mgl/ml.

Detection antibody: Synaptophysin Recombinant antibody, PBS Only (Capture/Detector) 82900-4-PBS (240162C3).  $100 \mu g$ . Concentration 1 mgl/ml.

Alternative Synaptophysin matched antibody pairs: MP00345-1, MP00345-2, MP00345-3, MP50359-1, MP50359-2

Unconjugated rabbit recombinant monoclonal antibody pair in PBS only storage buffer at a concentration of 1 mg/mL, ready for conjugation. Created using Proteintech's proprietary in-house recombinant technology. Recombinant production enables unrivalled batch-to-batch consistency, easy scale-up, and future security of supply.


Matched antibody pairs are designed for use in a variety of assays and platforms that require matched antibody pairs

Antibody use should be optimized for each application and assay.

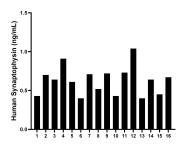
Storage

Storage: Store at -80°C. Storage buffer: PBS only

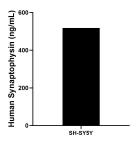
## **Selected Validation Data**



Sandwich ELISA standard curve of MP00345-4, Human Synaptophysin Recombinant Matched Antibody Pair - PBS only. 82900-8-PBS was coated to a plate as the capture antibody and incubated with serial dilutions of standard Ag11781. 82900-4-PBS was HRP conjugated as the detection antibody. Range: 0.313-20 ng/mL



Serum of sixteen individual healthy human donors was measured. The Synaptophysin concentration of detected samples was determined to be 0.63 ng/mL with a range of 0.40 - 1.04 ng/mL



The mean Synaptophysin concentration was determined to be 518.35 ng/mL in SH-SY5Y cell extract based on a 2.2 mg/mL extract load.