



IHCeasy ANKRD17 Ready-To-Use IHC Kit

Catalog Number: KHC2108

General Information

Sample type: FFPE tissue Cited sample type: Reactivity: Human, Mouse, Rat Cited Reactivity: Assay type: Immunohistochemistry Primary antibody type: Rabbit Polyclonal

Secondary antibody type: Polymer-HRP-Goat anti-Rabbit

Kit Component

Antigen Retrieval Buffer 100 mL	50×
Washing Buffer 100 mL × 2	20×
Blocking Buffer 5 mL	RTU
Primary Antibody 5 mL	RTU
Secondary Antibody 5 mL	RTU
Chromogen Component A 0.2 mL	RTU
Chromogen Component B 4 mL	RTU
Signal Enhancer 5 mL	RTU
Counter Staining Reagent 5 mL	RTU
Mounting Media 5 mL	RTU
Control Slide 1 slide (Optional)	FFPE
Datasheet 1 Copy	
Manual 1 Copy	

Storage Instructions

All the reagents are stored at 2-8°C. The kit is stable for 6 months from the date of receipt.

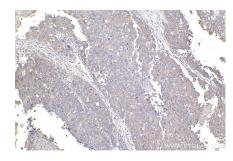
Background

ANKRD17 belongs to the family of ankyrin repeat-containing proteins, and contains two distinct arrays of ankyrin repeats in its amino-terminal region. It also contains a nuclear export signal, nuclear localization signal, and a cyclin-binding RXL motif. Localization of this protein to the nucleus has been shown experimentally, and interactions between this protein and cyclin-dependent kinase 2 have been observed.

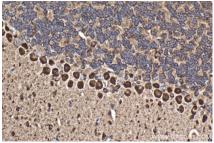
Synonyms

ANKRD17, ankyrin repeat domain 17, GTAR, KIAA0697, NY BR 16

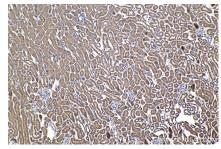
Selected Validation Data



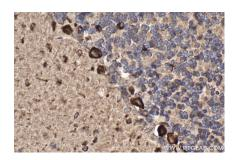
Immunohistochemical analysis of paraffinembedded human ovary cancer tissue slide using KHC2108 (ANKRD17 IHC Kit).



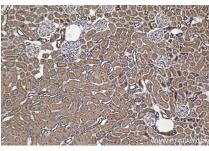
Immunohistochemical analysis of paraffinembedded mouse cerebellum tissue slide using KHC2108 (ANKRD17 IHC Kit).



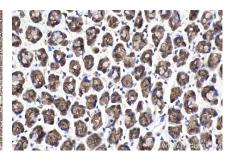
Immunohistochemical analysis of paraffinembedded mouse kidney tissue slide using KHC2108 (ANKRD17 IHC Kit).



Immunohistochemical analysis of paraffinembedded rat cerebellum tissue slide using KHC2108 (ANKRD17 IHC Kit).



Immunohistochemical analysis of paraffinembedded rat kidney tissue slide using KHC2108 (ANKRD17 IHC Kit).



Immunohistochemical analysis of paraffinembedded rat stomach tissue slide using KHC2108 (ANKRD17 IHC Kit).