



## IHCeasy G6PD Ready-To-Use IHC Kit

Catalog Number: KHC0876

**General Information** 

Sample type: FFPE tissue Cited sample type: Reactivity: Human, Mouse Cited Reactivity: Assay type: Immunohistochemistry Primary antibody type: Mouse Monoclonal

Secondary antibody type: Polymer-HRP-Goat anti-Mouse

## Kit Component

Antigen Retrieval Buffer 100 mL	50×
Washing Buffer 100 mL × 2	20×
Blocking Buffer 5 mL	RTU
Primary Antibody 5 mL	RTU
Secondary Antibody 5 mL	RTU
Chromogen Component A 0.2 mL	RTU
Chromogen Component B 4 mL	RTU
Signal Enhancer 5 mL	RTU
Counter Staining Reagent 5 mL	RTU
Mounting Media 5 mL	RTU
Control Slide 1 slide (Optional)	FFPE
Datasheet 1 Copy	
Manual 1 Copy	

**Storage Instructions** 

All the reagents are stored at 2-8°C. The kit is stable for 6 months from the date of receipt.

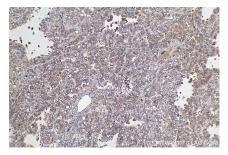
Background

G6PD(Glucose-6-phosphate 1-dehydrogenase) belongs to the glucose-6-phosphate dehydrogenase family. It is a housekeeping enzyme encoded in mammals by an X-linked gene. G6PD has important functions in intermediary metabolism because it catalyzes the first step in the pentose phosphate pathway and provides reductive potential in the form of NADPH.

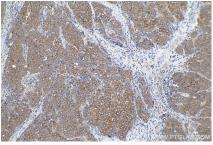
**Synonyms** 

G6P, G6PD, G6PD1

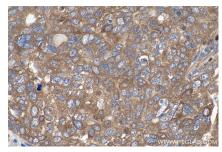
## **Selected Validation Data**




Immunohistochemical analysis of paraffinembedded human lung cancer tissue slide using KHC0876 (G6PD IHC Kit).



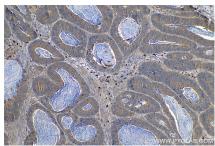
Immunohistochemical analysis of paraffinembedded human stomach cancer tissue slide using KHC0876 (G6PD IHC Kit).



Immunohistochemical analysis of paraffinembedded human ovary tumor tissue slide using KHC0876 (G6PD IHC Kit).



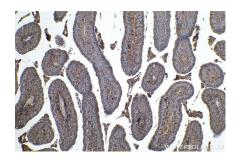
Immunohistochemical analysis of paraffinembedded human liver cancer tissue slide using KHC0876 (G6PD IHC Kit).



Immunohistochemical analysis of paraffinembedded human colon cancer tissue slide using KHC0876 (G6PD IHC Kit).



Immunohistochemical analysis of paraffinembedded mouse liver tissue slide using KHC0876 (G6PD IHC Kit).



Immunohistochemical analysis of paraffinembedded mouse testis tissue slide using KHC0876 (G6PD IHC Kit).