



# IHCeasy KRT15 Ready-To-Use IHC Kit

Catalog Number: KHC0752

**General Information** 

Sample type: FFPE tissue Cited sample type: Reactivity: Human, Mouse, Rat Cited Reactivity: Assay type: Immunohistochemistry Primary antibody type: Mouse Monoclonal

Secondary antibody type: Polymer-HRP-Goat anti-Mouse

#### Kit Component

Component	Size	Concentration
Antigen Retrieval Buffer	100 mL	50×
Washing Buffer	100 mL ×2	20×
Blocking Buffer	5 mL	RTU
Primary Antibody	5 mL	RTU
Secondary Antibody	5 mL	RTU
Chromogen Component A	0.2 mL	RTU
Chromogen Component B	4 mL	RTU
Signal Enhancer	5 mL	RTU
Counter Staining Reagent	5 mL	RTU
Mounting Media	5 mL	RTU
Control Slide	1 slide (Optional)	FFPE
Datasheet	1 Copy	
Manual	1 Copy	

## **Storage Instructions**

All the reagents are stored at 2-8°C. The kit is stable for 6 months from the date of receipt.

## Background

Keratins are a large family of proteins that form the intermediate filament cytoskeleton of epithelial cells. Keratin expression is highly regulated, tissue specific, and varies according to cell-state. Type I keratins consist of acidic, low molecular weight proteins. Type 2 keratins consist of basic or neutral, high molecular weight proteins. Keratin 15 is a type I cytokeratin. It is found in some progenitor basal cells within complex epithelia.

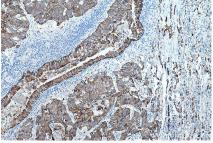
# Synonyms

CK 15, CK15, Cytokeratin 15, K15, K1CO, keratin 15, KRT15, KRTB

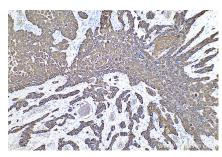
### **Selected Validation Data**



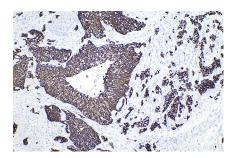
Immunohistochemical analysis of paraffinembedded human cervical cancer tissue slide using KHC0752 (KRT15 IHC Kit).



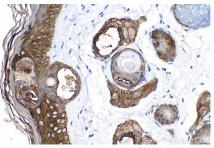
Immunohistochemical analysis of paraffinembedded human lung cancer tissue slide using KHC0752 (KRT15 IHC Kit).



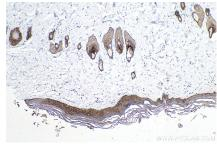
Immunohistochemical analysis of paraffinembedded human oesophagus cancer tissue slide using KHC0752 (KRT15 IHC Kit).



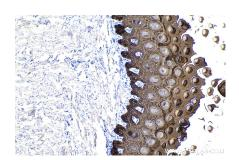
Immunohistochemical analysis of paraffinembedded human urothelial carcinoma tissue slide using KHC0752 (KRT15 IHC Kit).



Immunohistochemical analysis of paraffinembedded mouse skin tissue slide using KHC0752 (KRT15 IHC Kit).



Immunohistochemical analysis of paraffinembedded rat skin tissue slide using KHC0752 (KRT15 IHC Kit).



Immunohistochemical analysis of paraffinembedded rat tongue tissue slide using KHC0752 (KRT15 IHC Kit).