



IHCeasy ACTR2 Ready-To-Use IHC Kit

Catalog Number: KHC0728

General Information

Sample type: FFPE tissue Cited sample type: Reactivity: Human, Mouse, Rat Cited Reactivity: Assay type: Immunohistochemistry Primary antibody type: Rabbit Polyclonal

Secondary antibody type: Polymer-HRP-Goat anti-Rabbit

Kit Component

Antigen Retrieval Buffer 100 mL	50×
Washing Buffer 100 mL × 2	20×
Blocking Buffer 5 mL	RTU
Primary Antibody 5 mL	RTU
Secondary Antibody 5 mL	RTU
Chromogen Component A 0.2 mL	RTU
Chromogen Component B 4 mL	RTU
Signal Enhancer 5 mL	RTU
Counter Staining Reagent 5 mL	RTU
Mounting Media 5 mL	RTU
Control Slide 1 slide (Optional)	FFPE
Datasheet 1 Copy	
Manual 1 Copy	

Storage Instructions

All the reagents are stored at 2-8°C. The kit is stable for 6 months from the date of receipt.

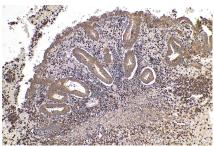
Synonyms

Actin like protein 2, Actin related protein 2, ACTR2, ARP2

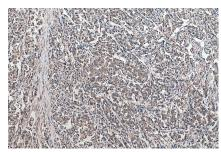
Selected Validation Data



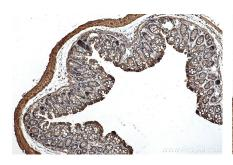
Immunohistochemical analysis of paraffinembedded human lymphoma tissue slide using KHC0728 (ACTR2 IHC Kit).



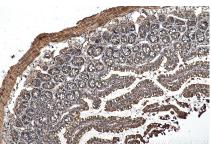
Immunohistochemical analysis of paraffinembedded human appendicitis tissue slide using KHC0728 (ACTR2 IHC Kit).



Immunohistochemical analysis of paraffinembedded human colon cancer tissue slide using KHC0728 (ACTR2 IHC Kit).



Immunohistochemical analysis of paraffinembedded mouse colon tissue slide using KHC0728 (ACTR2 IHC Kit).



Immunohistochemical analysis of paraffinembedded rat small intestine tissue slide using KHC0728 (ACTR2 IHC Kit).