



IHCeasy ARPC3 Ready-To-Use IHC Kit

Catalog Number: KHC0704

General Information

Sample type: FFPE tissue Cited sample type: Reactivity: Human, Mouse, Rat Cited Reactivity: Assay type: Immunohistochemistry Primary antibody type: Rabbit Polyclonal

Secondary antibody type: Polymer-HRP-Goat anti-Rabbit

Kit Component

Antigen Retrieval Buffer 100 mL	50×
Washing Buffer 100 mL × 2	20×
Blocking Buffer 5 mL	RTU
Primary Antibody 5 mL	RTU
Secondary Antibody 5 mL	RTU
Chromogen Component A 0.2 mL	RTU
Chromogen Component B 4 mL	RTU
Signal Enhancer 5 mL	RTU
Counter Staining Reagent 5 mL	RTU
Mounting Media 5 mL	RTU
Control Slide 1 slide (Optional)	FFPE
Datasheet 1 Copy	
Manual 1 Copy	

Storage Instructions

All the reagents are stored at 2-8°C. The kit is stable for 6 months from the date of receipt.


Synonyms

ARC21, Arp2/3 complex 21 kDa subunit, ARPC3

Selected Validation Data



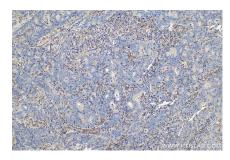
Immunohistochemical analysis of paraffinembedded human lymphoma tissue slide using KHC0704 (ARPC3 IHC Kit).



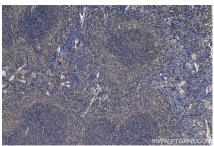
Immunohistochemical analysis of paraffinembedded human appendicitis tissue slide using KHC0704 (ARPC3 IHC Kit).



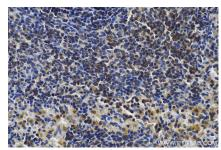
Immunohistochemical analysis of paraffinembedded human cervical cancer tissue slide using KHC0704 (ARPC3 IHC Kit).



Immunohistochemical analysis of paraffinembedded human colon cancer tissue slide using KHC0704 (ARPC3 IHC Kit).



Immunohistochemical analysis of paraffinembedded mouse spleen tissue slide using KHC0704 (ARPC3 IHC Kit).



Immunohistochemical analysis of paraffinembedded rat spleen tissue slide using KHC0704 (ARPC3 IHC Kit).