



# IHCeasy SEC31A Ready-To-Use IHC Kit

Catalog Number: KHC0703

General Information

Sample type: FFPE tissue Cited sample type: Reactivity: Human, Mouse Cited Reactivity: Assay type: Immunohistochemistry Primary antibody type: Rabbit Polyclonal

Secondary antibody type: Polymer-HRP-Goat anti-Rabbit

### Kit Component

Component	Size	Concentration
Antigen Retrieval Buffer	100 mL	50×
Washing Buffer	100 mL ×2	20×
Blocking Buffer	5 mL	RTU
Primary Antibody	5 mL	RTU
Secondary Antibody	5 mL	RTU
Chromogen Component A	0.2 mL	RTU
Chromogen Component B	4 mL	RTU
Signal Enhancer	5 mL	RTU
Counter Staining Reagent	5 mL	RTU
Mounting Media	5 mL	RTU
Control Slide	1 slide (Optional)	FFPE
Datasheet	1 Copy	
Manual	1 Copy	

## Storage Instructions

All the reagents are stored at 2-8°C. The kit is stable for 6 months from the date of receipt.

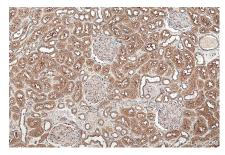
### Background

COPII-coated vesicles mediate anterograde transport from the ER to the Golgi apparatus. COPII is composed of three parts: two coat protein complexes (Sec23/24 complex and Sec13/31 complex) and one small GTP-binding protein, Sar1. Sec31 subunit of the coat complex has been shown to be essential for vesicle formation and ER-Golgi transport. Two mammalian homologues of yeast sec31p, Sec31A and Sec31B, share about 40% amino acid identity. Sec31A transcripts are ubiquitously and abundantly expressed.

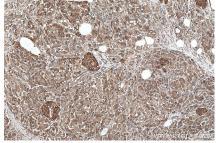
#### **Synonyms**

 $ABP125, ABP130, HSPC275, HSPC334, KIAA0905, SEC31 \ like\ protein\ 1, SEC31\ related\ protein\ A, SEC31A, SEC31L1, Web1 \ like\ protein\ A$ 

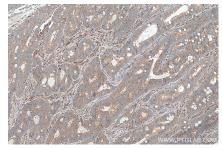
### Selected Validation Data



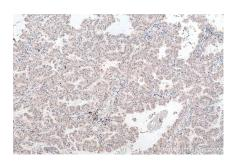
Immunohistochemical analysis of paraffinembedded human kidney tissue slide using KHC0703 (SEC31A IHC Kit).



Immunohistochemical analysis of paraffinembedded human pancreas cancer tissue slide using KHC0703 (SEC31A IHC Kit).



Immunohistochemical analysis of paraffinembedded human colon cancer tissue slide using KHC0703 (SEC31A IHC Kit).



Immunohistochemical analysis of paraffinembedded human lung cancer tissue slide using KHC0703 (SEC31A IHC Kit).



Immunohistochemical analysis of paraffinembedded mouse colon tissue slide using KHC0703 (SEC31A IHC Kit).



Immunohistochemical analysis of paraffinembedded mouse kidney tissue slide using KHC0703 (SEC31A IHC Kit).