



## IHCeasy ST6GAL1 Ready-To-Use IHC Kit

Catalog Number: KHC0642

**General Information** 

Sample type: FFPE tissue Cited sample type: Reactivity: Human Cited Reactivity: Assay type: Immunohistochemistry Primary antibody type: Rabbit Polyclonal

Secondary antibody type: Polymer-HRP-Goat anti-Rabbit

## Kit Component

Component	Size	Concentration
Antigen Retrieval Buffer	100 mL	50×
Washing Buffer	100 mL ×2	20×
Blocking Buffer	5 mL	RTU
Primary Antibody	5 mL	RTU
Secondary Antibody	5 mL	RTU
Chromogen Component A	0.2 mL	RTU
Chromogen Component B	4 mL	RTU
Signal Enhancer	5 mL	RTU
Counter Staining Reagent	5 mL	RTU
Mounting Media	5 mL	RTU
Control Slide	1 slide (Optional)	FFPE
Datasheet	1 Copy	
Manual	1 Copy	

## **Storage Instructions**

All the reagents are stored at 2-8°C. The kit is stable for 6 months from the date of receipt.

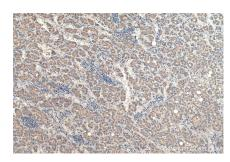
Background

ST6GAL1 ( $\beta$ -galactoside  $\alpha$ -2-6 sialyl transferase1; also known as ST6N or CD75) is a sialyltransferase mediating the glycosylation of proteins and lipids to form functionally important glycoproteins and glycolipids in the Golgi compartment. It is principally expressed in liver, placenta and skeletal muscle. ST6GAL1 undergoes proteolytic process to generate soluble form from membrane form.

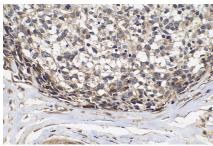
**Synonyms** 

Alpha 2,6 ST 1, B cell antigen CD75, CD75, Sialyltransferase 1, SIAT1, ST6Gal I, ST6Gal I, ST6GalI, ST6N

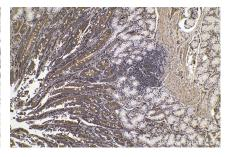
## Selected Validation Data



Immunohistochemical analysis of paraffinembedded human liver cancer tissue slide using KHC0642 (ST6GAL1 IHC Kit).



Immunohistochemical analysis of paraffinembedded human lymphoma tissue slide using KHC0642 (ST6GAL1 IHC Kit).



Immunohistochemical analysis of paraffinembedded human stomach cancer tissue slide using KHC0642 (ST6GAL1 IHC Kit).