



IHCeasy MYL9 Ready-To-Use IHC Kit

Catalog Number: KHC0345

General Information

Sample type: FFPE tissue Cited sample type: Reactivity: Human, Mouse, Rat Cited Reactivity: Assay type: Immunohistochemistry Primary antibody type: Rabbit Polyclonal

Secondary antibody type: Polymer-HRP-Goat anti-Rabbit

Kit Component

Antigen Retrieval Buffer 100 mL	50×
Washing Buffer 100 mL × 2	20×
Blocking Buffer 5 mL	RTU
Primary Antibody 5 mL	RTU
Secondary Antibody 5 mL	RTU
Chromogen Component A 0.2 mL	RTU
Chromogen Component B 4 mL	RTU
Signal Enhancer 5 mL	RTU
Counter Staining Reagent 5 mL	RTU
Mounting Media 5 mL	RTU
Control Slide 1 slide (Optional)	FFPE
Datasheet 1 Copy	
Manual 1 Copy	

Storage Instructions

All the reagents are stored at 2-8°C. The kit is stable for 6 months from the date of receipt.

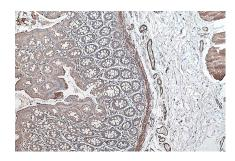
Background

Myosin regulatory light polypeptide 9 (MYL9), also known as MLC2, belongs to the myosin regulatory subunits. It plays an important role in regulation of both smooth muscle and nonmuscle cell contractile activity via its phosphorylation at Thr19 and Ser20. Implicated in cytokinesis, receptor capping, and cell locomotion. Some studies have demonstrated that MYL9 may play important roles in various human cancers. MYL9 was the only gene differentially expressed in the aged versus young injured arteries in the rat smooth muscle cell layers.

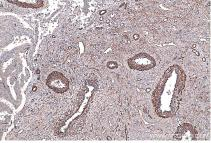
Synonyms

20 kDa myosin light chain, LC20, MLC 2C, MLC2, MRLC1, MYL9, Myosin RLC, MYRL2

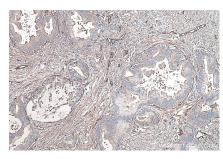
Selected Validation Data



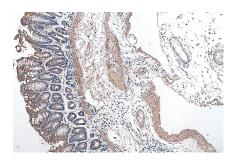
Immunohistochemical analysis of paraffinembedded human colon tissue slide using KHC0345 (MYL9 IHC Kit).



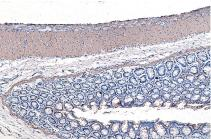
Immunohistochemical analysis of paraffinembedded human ovary tumor tissue slide using KHC0345 (MYL9 IHC Kit).



Immunohistochemical analysis of paraffinembedded human pancreas cancer tissue slide using KHC0345 (MYL9 IHC Kit).



Immunohistochemical analysis of paraffinembedded mouse colon tissue slide using KHC0345 (MYL9 IHC Kit).



Immunohistochemical analysis of paraffinembedded rat colon tissue slide using KHC0345 (MYL9 IHC Kit).