



IHCeasy CPT2 Ready-To-Use IHC Kit

Catalog Number: KHC0334

General Information

Sample type: FFPE tissue Cited sample type: Reactivity: Human, Mouse, Rat Cited Reactivity: Assay type: Immunohistochemistry Primary antibody type: Rabbit Polyclonal

Secondary antibody type: Polymer-HRP-Goat anti-Rabbit

Kit Component

Component	Size	Concentration
Antigen Retrieval Buffer	100 mL	50×
Washing Buffer	100 mL ×2	20×
Blocking Buffer	5 mL	RTU
Primary Antibody	5 mL	RTU
Secondary Antibody	5 mL	RTU
Chromogen Component A	0.2 mL	RTU
Chromogen Component B	4 mL	RTU
Signal Enhancer	5 mL	RTU
Counter Staining Reagent	5 mL	RTU
Mounting Media	5 mL	RTU
Control Slide	1 slide (Optional)	FFPE
Datasheet	1 Copy	
Manual	1 Copy	

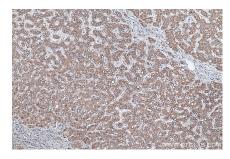
Storage Instructions

All the reagents are stored at 2-8°C. The kit is stable for 6 months from the date of receipt.

Synonyms

CPT II, CPT1, CPT2, CPTASE

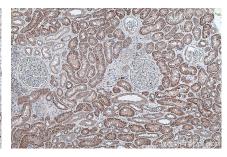
Selected Validation Data



Immunohistochemical analysis of paraffinembedded human liver cancer tissue slide using KHC0334 (CPT2 IHC Kit).



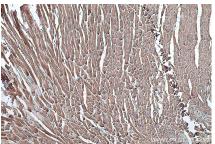
Immunohistochemical analysis of paraffinembedded human colon cancer tissue slide using KHC0334 (CPT2 IHC Kit).



Immunohistochemical analysis of paraffinembedded human kidney tissue slide using KHC0334 (CPT2 IHC Kit).



Immunohistochemical analysis of paraffinembedded mouse heart tissue slide using KHC0334 (CPT2 IHC Kit).



Immunohistochemical analysis of paraffinembedded rat heart tissue slide using KHC0334 (CPT2 IHC Kit).