For Research Use Only

CoraLite® Plus 750 Anti-Human DPP4/CD26 (BA5b) Mouse IgG2a Recombinant Antibody



Catalog Number: CL750-65574

Basic Information

Catalog Number: CL750-65574

Size:

100tests , 5 μ l/test

Source:

Mouse Isotype: IgG2a GenBank Accession Number:

BC013329 GeneID (NCBI):

1803 Full Name:

dipeptidyl-peptidase 4

Calculated MW:

88 kDa

Purification Method:

Protein A purification

CloneNo.: BA5b

Excitation/Emission maxima

wavelengths: 755 nm / 780 nm

Applications

Tested Applications:

FC

Species Specificity:

human

Background Information

CD26, also known as DPP4 (dipeptidyl peptidase-4), is a 110 kDa type II cell-surface glycoprotein widely expressed on T cells, activated B cells, activated NK cells and myeloid cells as well as on epithelial cells, fibroblasts, mesothelium, and endothelial cells of a variety of tissues (PMID:33777580; 26919392). It has ecto-enzyme activity in its extracellular domain and cleaves amino-terminal dipeptides with either L-proline or L-alanine at the penultimate position (PMID: 9553764). CD26 plays roles in diverse biological processes such as immunoregulation, glucose homeostasis, and tumorigenesis (PMID: 33777580).

Storage


Storage:


Store at 2-8°C. Avoid exposure to light. Stable for one year after shipment.

Storage Buffer

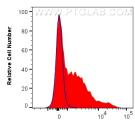
PBS with 0.09% sodium azide and 0.5% BSA.

Selected Validation Data





1x10^6 human PBMCs were surface stained with CoraLite® Plus 488 Anti-Human CD3 and 5 ul CoraLite® Plus 750 Anti-Human CD26 (BA5b) Mouse IgG2a Recombinant Antibody (CL750-65574, Clone: BA5b) (right), or CoraLite® Plus 750 Mouse IgG2a Isotype Control (C1.18.4) (CL750-65208, Clone: C1.18.4) (left). Cells were not fixed. Lymphocytes were gated.



CL750-65574 CD26(BA5b),APC-A750-A

1x10^6 human PBMCs were surface stained with 5 ul CoraLite® Plus 750 Anti-Human CD26 (BA5b) Mouse IgG2a Recombinant Antibody (CL750-65574, Clone: BA5b) (red), or CoraLite® Plus 750 Mouse IgG2a Isotype Control (C1.18.4) (CL750-65208, Clone: C1.18.4) (blue). Cells were not fixed. Lymphocytes were gated.