For Research Use Only

## CoraLite®594 Anti-Human CD81 (5A6) Mouse IgG2a Recombinant Antibody

Catalog Number: CL594-65644



**Basic Information** 

Catalog Number:

CL594-65644

Size:

100tests, 5 ul/test

Source: Mouse

Isotype: lgG2a

GenBank Accession Number:

BC002978 GeneID (NCBI):

ENSEMBL Gene ID: ENSG00000110651

Full Name: CD81 molecule

Calculated MW: 26 kDa

**Purification Method:** 

Protein A purification

CloneNo.:

Excitation/Emission maxima

wavelengths: 588 nm / 604 nm

**Applications** 

**Tested Applications:** 

Species Specificity:

human

**Background Information** 


CD81 (also known as TAPA1 or TSPAN28) is a membrane protein of the tetraspanin superfamily, which are characterized by the presence of four conserved transmembrane regions. Many of these members are expressed on leukocytes and have been implicated in signal transduction, cell-cell interactions, and cellular activation and development. CD81 is involved in signal transduction and cell adhesion in the immune system (PMID: 9597125). CD81 has also been identified as en essential receptor for HCV (hepatitis C virus) (PMID: 21428934).


Storage

Store at 2-8°C. Avoid exposure to light. Stable for one year after shipment.


PBS with 0.09% sodium azide and 0.5% BSA.

## **Selected Validation Data**





1x10^6 human peripheral blood leukocytes were surface stained with 5ul Coralite®594 Anti-Human CD81 (5A6) Mouse IgG2a RecAb (CL594-65644, Clone:5A6) or Coralite®594 Mouse IgG2a Isotype Control (C1.18.4) (CL594-65208, Clone: C1.18.4). Cells were incubated with FC Receptor Block prior to fixing and staining. Cells were not fixed.



1x10^6 human peripheral blood leukocytes were surface stained with 5ul CoraLite®594 Anti-Human CD81 (5A6) Mouse IgG2a RecAb (CL594-65644, Clone:5A6) (red), or CoraLite®594 Mouse IgG2a Isotype Control (C1.18.4) (CL594-65208, Clone: C1.18.4) (blue). Cells were incubated with FC Receptor Block prior to fixing and staining. Cells were not fixed.