For Research Use Only

CoraLite® Plus 488 Anti-Human CD44 (F10-44-2) Mouse IgG2a Recombinant Antibody



Purification Method:

CloneNo.:

F10-44-2

wavelengths:

493 nm / 522 nm

Protein A purification

Excitation/Emission maxima

Catalog Number: CL 488-65608

Basic Information

Catalog Number: CL488-65608

Size:

100 tests , 5 μ l/test

Source: Mouse Isotype:

IgG2a

GenBank Accession Number:

GeneID (NCBI):

960

ENSEMBL Gene ID: ENSG00000026508

CD44 molecule (Indian blood group)

Calculated MW: 742 aa, 82 kDa

Applications

Tested Applications:

Species Specificity:

human

Background Information

CD44 is a type I transmembrane glycoprotein expressed on embryonic stem cells and in various levels on other cell types including connective tissues and bone marrow. CD44 expression is also upregulated in subpopulations of cancer cells and is recognized as a molecular marker for cancer stem cells (PMID: 29747682). It is a cell-surface receptor that mediates cell-cell and cell-matrix interactions through its affinity for hyaluronic acid (HA) and possibly also through its affinity for other ligands (PMID: 10694938). Adhesion with HA plays an important role in $cell\ migration, tumor\ growth\ and\ progression.\ CD44\ is\ also\ involved\ in\ lymphocyte\ activation, recirculation\ and\ progression.$ homing, and in hematopoiesis.


Storage


Store at 2-8°C. Avoid exposure to light.

Storage Buffer:


PBS with 0.09% sodium azide and 0.5% BSA.

Selected Validation Data





1x10^6 human PBMCs were surface stained with CoraLite® Plus 647 Anti-Human CD3 and 5 ul CoraLite® Plus 488 Anti-Human CD44 (F10-44-2) Mouse IgG2a Recombinant Antibody (CL488-65608, Clone: F10-44-2), or CoraLite® Plus 488 Mouse IgG2a Isotype Control (C1.18.4) (CL488-65208, Clone: C1.18.4). Cells were not fixed. Lymphocytes were gated.



1x10^6 human PBMCs were surface stained with 5 ul CoraLite® Plus 488 Anti-Human CD44 (F10-44-2) Mouse IgG2a Recombinant Antibody (CL488-65608, Clone: F10-44-2) (red), or CoraLite® Plus 488 Mouse IgG2a Isotype Control (C1.18.4) (CL488-65208, Clone: C1.18.4) (blue). Cells were not fixed. Lymphocytes were gated.