For Research Use Only

Anti-Human CD7 Rabbit Recombinant Antibody, PBS Only

Catalog Number:98204-1-PBS



Basic Information

Catalog Number:

98204-1-PBS

Size:

1mg, 2 mg/ml

Source: Rabbit

Isotype: IgG GenBank Accession Number:

NM_006137.7 GeneID (NCBI):

924

ENSEMBL Gene ID:

ENSG00000173762

UNIPROT ID: P09564

Full Name: CD7 molecule Calculated MW: 25 kDa Purification Method:

Protein A purfication

CloneNo.: 242402H8

Applications

Tested Applications:

FC

Species Specificity:


human


Storage

Storage: Store at -80°C.

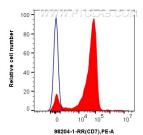
Storage Buffer: PBS Only

Selected Validation Data





1x10^6 human PBMCs were surface stained with 0.25 ug Anti-Human CD7 Rabbit Recombinant Antibody (98204-1-RR, Clone: 242402H8) or Rabbit IgG Isotype Control Recombinant Antibody (98136-1-RR, Clone: 240953C9), and PE-Conjugated Goat Anti-Rabbit IgG(H+L). Cells were co-stained with APC Anti-Human CD4. Cells were not fixed. This data was developed using the same antibody clone with 98204-1-PBS in a different storage buffer formulation.



1x10^6 human PBMCs were surface stained with 0.25 ug Anti-Human CD7 Rabbit Recombinant Antibody (98204-1-RR, Clone: 242402H8) (red) or Rabbit 1gG Isotype Control Recombinant Antibody (98136-1-RR, Clone: 240953C9) (blue), and PE-Conjugated Goat Anti-Rabbit 1gG(H+L). Cells were not fixed. This data was developed using the same antibody clone with 98204-1-PBS in a different storage buffer formulation.