For Research Use Only

Anti-Human PD-L1/CD274 Rabbit Recombinant Antibody

www.ptglab.com

Purification Method:

Protein A purfication

CloneNo.:

240721H8

Catalog Number: 98062-1-RR

Basic Information

Catalog Number:

98062-1-RR

Size:

100ug , 1000 $\mu g/ml$ Source:

Rabbit Isotype: GenBank Accession Number:

BC074984

GeneID (NCBI):

29126

UNIPROT ID: Q9NZQ7

Full Name: CD274 molecule

Calculated MW:

290 aa, 33 kDa

Applications

Tested Applications:

FC

Species Specificity:

human

Background Information

Programmed cell death ligand 1 (PD-L1, CD274, or B7-H1), is the first member of B7 family to be discovered. B7 family molecules are type I transmembrane proteins belonging to the immunoglobulin superfamily. In concert with their CD28 family receptors, the B7s are key regulators of the adaptive immune response. PD-L1 is suggested as a $negative\ regulator\ of\ T\ and\ B\ cell,\ and\ plays\ important\ role\ in\ mediating\ tolerance\ of\ lymphocytes\ to\ self-antigens.$ It is also involved in the costimulatory signal, essential for T-cell proliferation and production of IL10 and IFNG, in an IL2-dependent and a PD-1-independent manner.


Storage

Store at 2 - 8°C. Stable for one year after shipment.


Storage Buffer:

PBS with 0.09% sodium azide, pH 7.3.

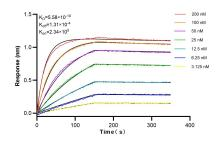
Selected Validation Data



1x10^6 unstimulated or PHA stimulated human PBMCs were stained with 0.25 ug Anti-Human PD-L1/CD274 Rabbit Recombinant Antibody (98062-1-RR, Clone:240721H8) and PE-Conjugated AffiniPure Goat Anti-Rabbit IgG(H+L), Cells were then stained with Coralite® Plus 647 Anti-Human CD3 (OKT3) Mouse IgG2a Recombinant Antibody (CL647-65569, Clone: OKT3). Cells were not fixed.



1x10^6 unstimulated (black) or PHA stimulated human PBMCs (red) were stained with 0.25 ug Anti-Human PD-L1/CD274 Rabbit Recombinant Antibody (98062-1-RR, Clone:240721H8) and PE-Conjugated AffiniPure Goat Anti-Rabbit | gG(H+L), 1x10^6 PHA treated human PBMCs were stained with Isotype Control(blue). Cells were not fixed.



Biolayer interferometry (BLI) kinetic assays of 98062-1-RR against Human PD-L1/CD274 were performed. The affinity constant is 0.558 nM.