For Research Use Only

PEX1 Recombinant antibody, PBS Only

Catalog Number:85429-4-PBS



Basic Information

Catalog Number:

GenBank Accession Number: BC035575

Purification Method:

85429-4-PBS

GeneID (NCBI):

Protein A purification

CloneNo.: 242994F11

100ug, Concentration: 1 mg/ml by Nanodrop:

UNIPROT ID:

043933 Full Name:

Rabbit

peroxisomal biogenesis factor 1

Isotype: IgG

Calculated MW:

Immunogen Catalog Number:

1283 aa, 143 kDa

Observed MW:

AG4623

143 kDa

Applications

Tested Applications:

WB, Indirect ELISA

Species Specificity:

human, mouse

Background Information

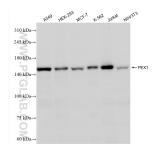
Peroxin (PEX) proteins generate and maintain peroxisomes. The peroxin-1 (PEX1) ATPase facilitates the recycling of the peroxisome matrix protein receptor PEX5 and is the most commonly affected peroxin in human peroxisome biogenesis disorders (PMID: 28600347). PEX1 and PEX6 are the only members of the AAA family (for ATPases associated with diverse cellular) activities implicated in peroxisome biogenesis and are closely related to p97, which functions in endoplasmic reticulum-associated protein degradation to retrotranslocate endoplasmic reticulum proteins to the cytosol (PMID: 9695811; 11740563).

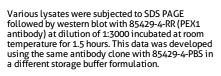
Storage

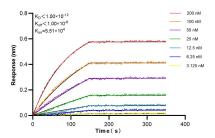
Store at -80°C. Storage Buffer:

PBS Only

Selected Validation Data







Biolayer interferometry (BLI) kinetic assays of 85429-4-RR against Human PEX1 were performed. The affinity constant is below 1 pM.