For Research Use Only

MERTK Recombinant antibody, PBS Only (Capture/Detector)

Catalog Number:84156-1-PBS



Purification Method:

Basic Information

Catalog Number: GenBank Accession Number:

84156-1-PBS BC114918 Protein A purification

 Size:
 GeneID (NCBI):
 CloneNo.:

 100ug , Concentration: 1 mg/ml by
 10461
 241252B7

Nanodrop; UNIPROT ID:
Source: Q12866
Rabbit Full Name:

lsotype: c-mer proto-oncogene tyrosine kinase

IgG Calculated MW:
Immunogen Catalog Number: 999 aa, 110 kDa

AG27540

Applications

Tested Applications:

Cytometric bead array, Sandwich ELISA, Indirect ELISA,

Sample test

Species Specificity:

human

Product Information

84156-1-PBS targets MERTK as part of a matched antibody pair:

MP01061-1: 84156-1-PBS capture and 84156-2-PBS detection (validated in Cytometric bead array)

MPO1061-2: 84156-2-PBS capture and 84156-1-PBS detection (validated in Sandwich ELISA)


Unconjugated rabbit recombinant monoclonal antibody in PBS only (BSA and azide free) storage buffer at a concentration of 1 mg/mL, ready for conjugation. Created using Proteintech's proprietary in-house recombinant technology. Recombinant production enables unrivalled batch-to-batch consistency, easy scale-up, and future security of supply.

This conjugation ready format makes antibodies ideal for use in many applications including: ELISAs, multiplex assays requiring matched pairs, mass cytometry, and multiplex imaging applications. Antibody use should be optimized by the end user for each application and assay.

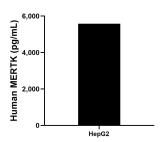
Storage

Storage: Store at -80°C. Storage Buffer: PBS Only

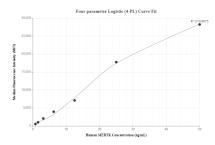
Selected Validation Data



Sandwich ELISA standard curve of MP01061-2, Human MERTK Recombinant Matched Antibody Pair - PBS only. 84156-2-PBS was coated to a plate as the capture antibody and incubated with serial dilutions of standard Ag27540. 84156-1-PBS was HRP conjugated as the detection antibody. Range: 78.1-5000 pg/mL



The mean MERTK concentration was determined to be 5,583.9 pg/mL in HepG2 cell extract based on a 2.3 mg/mL extract load.



Cytometric bead array standard curve of MP01061-1, MERTK Recombinant Matched Antibody Pair, PBS Only. Capture antibody: 84156-1-PBS. Detection antibody: 84156-2-PBS. Standard: Ag27540. Range: 0.781-50 ng/mL