For Research Use Only

Mouse Fas/CD95 Recombinant antibody, PBS Only (Capture/Detector)

Catalog Number:84110-1-PBS



Purification Method:

CloneNo.:

241229C11

Protein A purification

Basic Information

Catalog Number: 84110-1-PBS

Source:

Rabbit

IgG

GenBank Accession Number:

NM_007987.2

GeneID (NCBI):

100ug, Concentration: 1 mg/ml by Nanodrop:

14102 **UNIPROT ID:** P25446

Full Name:

Isotype:

Fas (TNF receptor superfamily member 6)

Calculated MW:

37kDa

Applications

Tested Applications:

Cytometric bead array, Sandwich ELISA, Indirect ELISA,

Sample test

Species Specificity:

mouse

Product Information

84110-1-PBS targets Fas/CD95 as part of a matched antibody pair:

MP01025-1: 84110-3-PBS capture and 84110-1-PBS detection (validated in Cytometric bead array, Sandwich ELISA)

MPO1025-2: 84110-1-PBS capture and 84110-2-PBS detection (validated in Cytometric bead array)


Unconjugated rabbit recombinant monoclonal antibody in PBS only (BSA and azide free) storage buffer at a concentration of 1 mg/mL, ready for conjugation. Created using Proteintech's proprietary in-house recombinant technology. Recombinant production enables unrivalled batch-to-batch consistency, easy scale-up, and future security of supply.

This conjugation ready format makes antibodies ideal for use in many applications including: ELISAs, multiplex assays requiring matched pairs, mass cytometry, and multiplex imaging applications. Antibody use should be optimized by the end user for each application and assay.

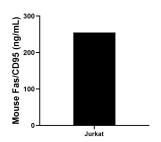
Storage

Storage: Store at -80°C. Storage Buffer: PBS Only

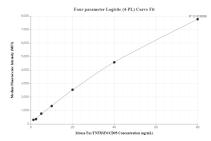
Selected Validation Data




Sandwich ELISA standard curve of MP01025-1, Mouse Fas/CD95 Recombinant Matched Antibody Pair - PBS only. 84110-3-PBS was coated to a plate as the capture antibody and incubated with serial dilutions of standard Eg1375. 84110-1-PBS was HRP conjugated as the detection antibody. Range: 0.781-50 ng/mL



The mean Fas/CD95 concentration was determined to be 255.01 ng/mL in Jurkat cell extract based on a 1.50 mg/mL extract load.



Cytometric bead array standard curve of MP01025-1, MOUSE FAS/CD95 Recombinant Matched Antibody Pair, PBS Only. Capture antibody: 84110-3-PBS. Detection antibody: 84110-1-PBS. Standard: Eg1375. Range: 1.25-80 ng/mL



Cytometric bead array standard curve of MP01025-2, MOUSE FAS/CD95 Recombinant Matched Antibody Pair, PBS Only. Capture antibody: 84110-1-PBS. Detection antibody: 84110-2-PBS. Standard: Eg1375. Range: 0.625-80 ng/mL