For Research Use Only

TREM-1/CD354 Recombinant antibody, PBS Only (Detector)

Catalog Number:84071-2-PBS



Basic Information

Catalog Number:

GenBank Accession Number:

Purification Method:

NM_018643.5 GeneID (NCBI): Protein A purification

CloneNo.:

241279B4

100ug, Concentration: 1 mg/ml by Nanodrop:

84071-2-PBS

UNIPROT ID:

Q9NP99-1

Source: Rabbit

Full Name:

Isotype: IgG

triggering receptor expressed on myeloid cells 1

Calculated MW:

26kDa

Applications

Tested Applications:

Cytometric bead array, Sandwich ELISA, Indirect ELISA,

Sample test

Species Specificity:

human

Product Information

84071-2-PBS targets TREM-1/CD354 as part of a matched antibody pair:

MP00988-1: 84071-3-PBS capture and 84071-2-PBS detection (validated in Cytometric bead array, Sandwich ELISA)

MP00988-3: 84071-1-PBS capture and 84071-2-PBS detection (validated in Cytometric bead array)

Unconjugated rabbit recombinant monoclonal antibody in PBS only (BSA and azide free) storage buffer at a concentration of 1 mg/mL, ready for conjugation. Created using Proteintech's proprietary in-house recombinant technology. Recombinant production enables unrivalled batch-to-batch consistency, easy scale-up, and future security of supply.


This conjugation ready format makes antibodies ideal for use in many applications including: ELISAs, multiplex assays requiring matched pairs, mass cytometry, and multiplex imaging applications. Antibody use should be optimized by the end user for each application and assay.

Storage

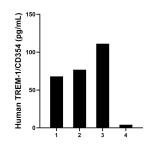
Storage: Store at -80°C.

Storage Buffer: PBS Only

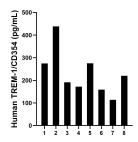
Selected Validation Data




Sandwich ELISA standard curve of MP00988-1, Human TREM-1/CD354 Recombinant Matched Antibody Pair - PBS only. 84071-3-PBS was coated to a plate as the capture antibody and incubated with serial dilutions of standard Eg1438. 84071-2-PBS was HRP conjugated as the detection antibody. Range: 3.91-250 pg/mL



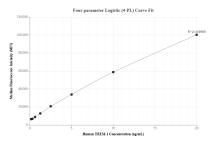
Saliva of four individual healthy human donors was measured. The TREM-1/CD354 concentration of detected samples was determined to be 65.0 pg/mL with a range of 4.0-111.2 pg/mL



Serum of eight individual healthy human donors was measured. The TREM-1/CD354 concentration of detected samples was determined to be 230.6 pg/mL with a range of 113.8-438.7 pg/mL



Cytometric bead array standard curve of MP00988-1, TREM-1/CD354 Recombinant Matched Antibody Pair, PBS Only. Capture antibody: 84071-3-PBS. Detection antibody: 84071-2-PBS. Standard: Eg1438. Range: 0.156-20 ng/mL



Cytometric bead array standard curve of MP00988-3, TREM-1 Recombinant Matched Antibody Pair, PBS Only. Capture antibody: 84071-1-PBS. Detection antibody: 84071-2-PBS. Standard: Eg1438. Range: 0.156-20 ng/mL