For Research Use Only

PARP14 Recombinant antibody, PBS Only (Capture)

Catalog Number:84039-3-PBS





Basic Information	Catalog Number: 84039-3-PBS	GenBank Accession Number: NM_017554	Purification Method: Protein A purification
	Size: 100ug , Concentration: 1 mg/ml by Nanodrop; Source: Rabbit	GenelD (NCBI): 54625	CloneNo.: 241078G5
		UNIPROT ID: Q460N5 Full Name:	
	Immunogen Catalog Number: AG35007	Calculated MW: 203kd	
	Applications	Tested Applications: Cytometric bead array, Indirect ELIS	A
Species Specificity: human			
Product Information	84039-3-PBS targets PARP14 as part	of a matched antibody pair:	
	MP00966-1: 84039-3-PBS capture and 84039-2-PBS detection (validated in Cytometric bead array)		
	MP00966-2: 84039-3-PBS capture and 84039-1-PBS detection (validated in Cytometric bead array)		
	Unconjugated rabbit recombinant monoclonal antibody in PBS only (BSA and azide free) storage buffer at a concentration of 1 mg/mL, ready for conjugation. Created using Proteintech's proprietary in-house recombinant technology. Recombinant production enables unrivalled batch-to-batch consistency, easy scale-up, and future security of supply.		
	This conjugation ready format makes antibodies ideal for use in many applications including: ELISAs, multiplex assays requiring matched pairs, mass cytometry, and multiplex imaging applications. Antibody use should be optimized by the end user for each application and assay.		
Storage	Storage: Store at -80°C. Storage Buffer: PBS Only		

For technical support and original validation data for this product please contact:T: 1 (888) 4PTGLAB (1-888-478-4522) (toll free
in USA), or 1(312) 455-8498 (outside USA)E: proteintech@ptglab.comW: ptglab.comW: ptglab.com

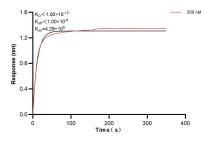
This product is exclusively available under Proteintech Group brand and is not available to purchase from any other manufacturer.

Selected Validation Data





Cytometric bead array standard curve of MP00966-5 2, PARP14 Recombinant Matched Antibody Pair, PBS Only. Capture antibody: 84039-3-PBS. Detection antibody: 84039-1-PBS. Standard: Ag35007. Range: 1.25-80 ng/mL



Biolayer interferometry (BLI) kinetic assay of 84039-3-PBS against Human PARP14 was performed. The affinity constant is below 1 pM.

Cytometric bead array standard curve of MP00966-1, PARP14 Recombinant Matched Antibody Pair, PBS Only. Capture antibody: 84039-3-PBS. Detection antibody: 84039-2-PBS. Standard: Ag35007. Range: 0.625-80 ng/mL