For Research Use Only

CD25/IL-2RA Recombinant antibody, PBS Only (Detector)

Catalog Number:83896-6-PBS



Purification Method:

CloneNo.:

240906D7

Protein A purification

Basic Information

Catalog Number: GenBank Accession Number:

83896-6-PBS

GeneID (NCBI): Size: 100ug, Concentration: 1 mg/ml by 3559

Nanodrop; **UNIPROT ID:** Source: P01589 Rabbit Full Name:

Isotype: interleukin 2 receptor, alpha

IgG Calculated MW:

272 aa, 31 kDa

Applications

Tested Applications:

Sandwich ELISA, Indirect ELISA, Sample test

Species Specificity:

human

Product Information

83896-6-PBS targets CD25/IL-2RA as part of a matched antibody pair:

MP00837-3: 83896-5-PBS capture and 83896-6-PBS detection (validated in Sandwich ELISA)


Unconjugated rabbit recombinant monoclonal antibody in PBS only (BSA and azide free) storage buffer at a concentration of 1 mg/mL, ready for conjugation. Created using Proteintech's proprietary in-house recombinant technology. Recombinant production enables unrivalled batch-to-batch consistency, easy scale-up, and future

This conjugation ready format makes antibodies ideal for use in many applications including: ELISAs, multiplex assays requiring matched pairs, mass cytometry, and multiplex imaging applications. Antibody use should be optimized by the end user for each application and assay.

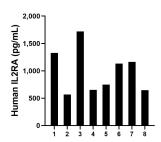
Storage

Storage: Store at -80°C. Storage Buffer: PBS Only


Selected Validation Data



Sandwich ELISA standard curve of MP00837-3, Human CD25/IL-2RA Recombinant Matched Antibody Pair - PBS only. 83896-5-PBS was coated to a plate as the capture antibody and incubated with serial dilutions of standard Eg0408. 83896-6-PBS was HRP conjugated as the detection antibody. Range: 31.25-2000 pg/mL



Serum of eight individual healthy human donors was measured. The human CD25/IL-2RA concentration of detected samples was determined to be 993.9 pg/mL with a range of 567.3 - 1,718.0 pg/mL



Human peripheral blood mononuclear cells (5 x 10^6 cells/mL) were cultured in DMEM supplemented with 5% fetal bovine serum, 50 μM β-mercaptoethanol, 2 mM L-glutamine, 100 U/mL penicillin, and 100 μg/mL streptomycin sulfate. The cells were cultured unstimulated or stimulated with 10 μg/mL PHA for 5 days. Aliquots of the cell culture supernates were removed and assayed for levels of human CD25/IL-2RA.