For Research Use Only

Coagulation Factor III/Tissue Factor Recombinant antibody, PBS Only (Detector)



Purification Method:

Protein A purification

CloneNo.:

240784E5

Catalog Number:83776-2-PBS

Basic Information

Catalog Number: GenBank Accession Number: 83776-2-PBS

NM_001993.5

GeneID (NCBI): 100ug, Concentration: 1 mg/ml by

Nanodrop: **UNIPROT ID:** Source: P13726-1 Rabbit Full Name:

Isotype: coagulation factor III (thromboplastin,

tissue factor) IgG

Calculated MW: 33 kDa

Applications

Tested Applications:

Cytometric bead array, Sandwich ELISA, Indirect ELISA,

Sample test

Species Specificity:

human

Product Information

83776-2-PBS targets Coagulation Factor III/Tissue Factor as part of a matched antibody pair:

MP00732-1: 83776-1-PBS capture and 83776-2-PBS detection (validated in Cytometric bead array, Sandwich ELISA)

Unconjugated rabbit recombinant monoclonal antibody in PBS only (BSA and azide free) storage buffer at a concentration of 1 mg/mL, ready for conjugation. Created using Proteintech's proprietary in-house recombinant technology. Recombinant production enables unrivalled batch-to-batch consistency, easy scale-up, and future

This conjugation ready format makes antibodies ideal for use in many applications including: ELISAs, multiplex assays requiring matched pairs, mass cytometry, and multiplex imaging applications. Antibody use should be optimized by the end user for each application and assay.


Storage

Storage:

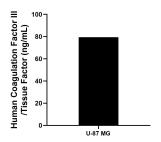
Store at -80°C. Storage Buffer:

PBS Only

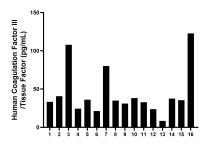
Selected Validation Data



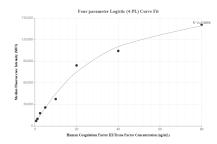
Sandwich ELISA standard curve of MP00732-1, Human Coagulation Factor III/Tissue Factor Recombinant Matched Antibody Pair - PBS only. 83776-1-PBS was coated to a plate as the capture antibody and incubated with serial dilutions of standard Eg1052. 83776-2-PBS was HRP conjugated as the detection antibody. Range: 7.8-500 pg/mL



The mean Coagulation Factor III/Tissue Factor concentration was determined to be 79.46 ng/mL in U-87 MG cell extract based on a 3.0 mg/mL extract load.



Serum of sixteen individual healthy human donors was measured. The Coagulation Factor III/Tissue Factor concentration of detected samples was determined to be 44.3 pg/mL with a range of 8.4 - 122.7 pg/mL



Cytometric bead array standard curve of MP00732-1, Coagulation Factor III/Tissue Factor Recombinant Matched Antibody Pair, PBS Only. Capture antibody: 83776-1-PBS. Detection antibody: 83776-2-PBS. Standard: Eg1052. Range: 0.625-80 ng/mL