For Research Use Only

MIB1 Recombinant antibody, PBS Only (Capture/Detector)



Purification Method:

Protein A purification

CloneNo.:

240676E10

Catalog Number:83718-4-PBS

Basic Information

Catalog Number: GenBank Accession Number: BC022403

83718-4-PBS GeneID (NCBI):

100ug, Concentration: 1 mg/ml by Nanodrop: **UNIPROT ID:** Q86YT6 Rabbit Full Name:

Isotype: mindbomb homolog 1 (Drosophila)

IgG Calculated MW: Immunogen Catalog Number: 110 kDa

AG2507

Applications Tested Applications:

Indirect ELISA, Cytometric bead array

Species Specificity:

Product Information

83718-4-PBS targets MIB1 as part of a matched antibody pair:

MP00718-1: 83718-3-PBS capture and 83718-4-PBS detection (validated in Cytometric bead array)

MP00718-2: 83718-2-PBS capture and 83718-4-PBS detection (validated in Cytometric bead array)

MP00718-3: 83718-4-PBS capture and 83718-1-PBS detection (validated in Cytometric bead array)

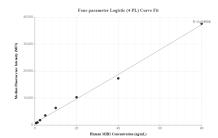
Unconjugated rabbit recombinant monoclonal antibody in PBS only (BSA and azide free) storage buffer at a concentration of 1 mg/mL, ready for conjugation. Created using Proteintech's proprietary in-house recombinant technology. Recombinant production enables unrivalled batch-to-batch consistency, easy scale-up, and future

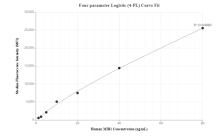
This conjugation ready format makes antibodies ideal for use in many applications including: ELISAs, multiplex assays requiring matched pairs, mass cytometry, and multiplex imaging applications. Antibody use should be optimized by the end user for each application and assay.

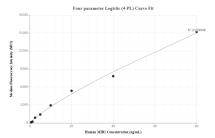
Storage

Storage: Store at -80°C. Storage Buffer: PBS Only

Selected Validation Data







Cytometric bead array standard curve of MP00718-1, MIB1 Recombinant Matched Antibody Pair, PBS Only. Capture antibody: 83718-3-PBS. Detection antibody: 83718-4-PBS. Standard: Ag2507. Range: 0.625-80 ng/mL

Cytometric bead array standard curve of MP00718-2, MIB1 Recombinant Matched Antibody Pair, PBS Only. Capture antibody: 83718-2-PBS. Detection antibody: 83718-4-PBS. Standard: Ag2507. Range: 1.25-80 ng/mL

Cytometric bead array standard curve of MP00718-3, MIB1 Recombinant Matched Antibody Pair, PBS Only. Capture antibody: 83718-4-PBS. Detection antibody: 83718-1-PBS. Standard: Ag2507. Range: 0.625-80 ng/mL