For Research Use Only

## DLAT Recombinant antibody, PBS Only (Detector)

Catalog Number:83654-5-PBS



**Basic Information** 

Catalog Number:

GenBank Accession Number:

**Purification Method:** 

83654-5-PBS

GeneID (NCBI):

Protein A purification

Size:

BC039084

CloneNo.: 240713E9

100ug, Concentration: 1 mg/ml by Nanodrop:

**UNIPROT ID:** P10515

Rabbit

Full Name:

Isotype:

dihydrolipoamide S-acetyltransferase

IgG Immunogen Catalog Number:

Calculated MW: 647 aa, 70 kDa

AG22831

**Applications** 

**Tested Applications:** 

Sandwich ELISA, Indirect ELISA, Sample test

Species Specificity:

**Product Information** 

83654-5-PBS targets DLAT as part of a matched antibody pair:

MP00635-4: 83654-3-PBS capture and 83654-5-PBS detection (validated in Sandwich ELISA)

Unconjugated rabbit recombinant monoclonal antibody in PBS only (BSA and azide free) storage buffer at a concentration of 1 mg/mL, ready for conjugation. Created using Proteintech's proprietary in-house recombinant technology. Recombinant production enables unrivalled batch-to-batch consistency, easy scale-up, and future security of supply.

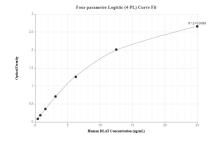
This conjugation ready format makes antibodies ideal for use in many applications including: ELISAs, multiplex assays requiring matched pairs, mass cytometry, and multiplex imaging applications. Antibody use should be optimized by the end user for each application and assay.

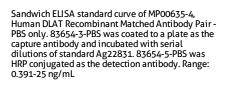
Storage

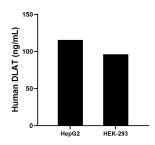
Storage: Store at -80°C. Storage Buffer:

PBS Only

## Selected Validation Data







The mean DLAT concentration was determined to be 115.60 ng/mL in HepG2 cell extract based on a 1.2 mg/mL extract load and 96.07 ng/mL in HEK-293 cell extract based on a 2.3 mg/mL extract load.