For Research Use Only

AFP Recombinant antibody, PBS Only (Detector)

Catalog Number:82982-2-PBS



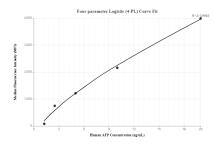
| Basic Information | Catalog Number: 82982-2-PBS | GenBank Accession Number: BC027881 | Purification Method: Protein A purification | | |
|---------------------|--|--|--|-------------------|--|
| | Size: 100ug , Concentration: 1mg/ml by Nanodrop; Source: Rabbit Isotype: IgG | GeneID (NCBI): CloneNo.: 174 230435F11 UNIPROT ID: P02771 Full Name: | | | |
| | | | | alpha-fetoprotein | |
| | | | Calculated MW: 69 kDa | | |
| | | Applications | Tested Applications: Cytometric bead array, Indirect ELIS | A | |
| | | | Species Specificity: human | | |
| Product Information | 82982-2-PBS targets AFP as part of a | a matched antibody pair: | | | |
| | MP00001-1: 82982-1-PBS capture and 82982-2-PBS detection (validated in Cytometric bead array) | | | | |
| | MP00001-2: 82982-3-PBS capture and 82982-2-PBS detection (validated in Cytometric bead array) | | | | |
| | MP00001-3: 82982-4-PBS capture and 82982-2-PBS detection (validated in Cytometric bead array) | | | | |
| | Unconjugated rabbit recombinant monoclonal antibody in PBS only (BSA and azide free) storage buffer at a concentration of 1 mg/mL, ready for conjugation. Created using Proteintech's proprietary in-house recombinant technology. Recombinant production enables unrivalled batch-to-batch consistency, easy scale-up, and future security of supply. | | | | |
| | This conjugation ready format makes antibodies ideal for use in many applications including: ELISAs, multiplex assays requiring matched pairs, mass cytometry, and multiplex imaging applications.Antibody use should be optimized by the end user for each application and assay. | | | | |
| Storage | Storage: Store at -80°C. Storage Buffer: | | | | |

For technical support and original validation data for this product please contact:T: 1 (888) 4PTGLAB (1-888-478-4522) (toll freeE: proteintech@ptglab.comin USA), or 1(312) 455-8498 (outside USA)W: ptglab.com

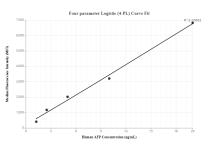
100% PBS pH 7.3

This product is exclusively available under Proteintech Group brand and is not available to purchase from any other manufacturer.

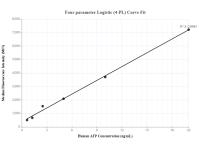
Selected Validation Data



Cytometric bead array standard curve of MP00001-1, AFP Recombinant Matched Antibody Pair, PBS Only. Capture antibody: 82982-1-PBS. Detection antibody: 82982-2-PBS. Standard: Eg0539. Range: 1.25-20 ng/mL



Cytometric bead array standard curve of MP00001-2, AFP Recombinant Matched Antibody Pair, PBS Only. Capture antibody: 82982-3-PBS. Detection antibody: 82982-2-PBS. Standard: Eg0539. Range: 1.25-20 ng/mL



Cytometric bead array standard curve of MP00001-3, AFP Recombinant Matched Antibody Pair, PBS Only. Capture antibody: 82982-4-PBS. Detection antibody: 82982-2-PBS. Standard: Eg0539. Range: 0.625-20 ng/mL