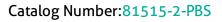
For Research Use Only

MMP2 Recombinant antibody, PBS Only



Basic Information

Catalog Number: 81515-2-PBS Size: 100ug , Concentration: 1 mg/ml by Nanodrop; Source: Rabbit Isotype: IgG Immunogen Catalog Number: AG0549 GenBank Accession Number: BC002576 GeneID (NCBI): 4313 UNIPROT ID:

P08253 Full Name: matrix metallopeptidase 2 (gelatinase A, 72kDa gelatinase, 72kDa type IV collagenase) Calculated MW:

72 kDa

Purification Method: Protein A purfication CloneNo.: 240131F5

Applications

Tested Applications: IF/ICC, ELISA Species Specificity: human

Storage

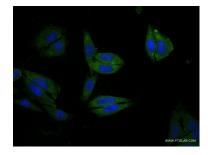
Storage: Store at -80°C. Storage Buffer: PBS Only

For technical support and original validation data for this product please contact:T: 1 (888) 4PTGLAB (1-888-478-4522) (toll freeE: proteintech@ptglab.comin USA), or 1(312) 455-8498 (outside USA)W: ptglab.com

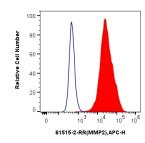
This product is exclusively available under Proteintech Group brand and is not available to purchase from any other manufacturer.



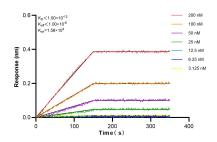
Selected Validation Data



Immunofluorescent analysis of (-20°C Ethanol) fixed HepG2 cells using MMP2 antibody (81515-2-RR, Clone: 240131F5) at dilution of 1:100 and CoraLite®488-Conjugated AffiniPure Goat Anti-Rabbit IgC(H+L) (SA00013-2). This data was developed using the same antibody clone with 81515-2-PBS in a different storage buffer formulation.



1x10^6 HT-29 cells were intracellularly stained with 0.25 ug MMP2 Recombinant Antibody (81515-2-RR, Clone:240131F5) and APC-Conjugated AffiniPure Goat Anti-Rabbit IgG(H+L)(red), or 0.25 ug Isotype Control (blue). Cells were fixed with 4% PFA and permeabilized with Flow Cytometry Perm Buffer (PF00011-C). This data was developed using the same antibody clone with 81515-2-PBS in a different storage buffer formulation.



Biolayer interferometry (BLI) kinetic assays of 81515-2-RR against Human MMP2 were performed. The affinity constant is below 1 pM.