For Research Use Only

YAP1 Recombinant antibody, PBS Only (Capture)

Catalog Number:81096-1-PBS



Basic Information

Catalog Number:

GenBank Accession Number:

Purification Method:

81096-1-PBS

BC038235 GeneID (NCBI): Protein A purification

10413

CloneNo.: 1M10

100ug, Concentration: 1mg/ml by Nanodrop:

UNIPROT ID:

Affinity:

Rabbit

P46937 Full Name: $K_D = 1.37 \times 10^{-10} M$

Isotype: IgG

Yes-associated protein 1, 65kDa Calculated MW:

 $K_{Off} = 1.08 \times 10^{-4} M$ $K_{On} = 7.87 \times 10^5 M$

Immunogen Catalog Number:

AG4510

504 aa, 54 kDa

Applications

Tested Applications:

Sandwich ELISA, Indirect ELISA

Species Specificity:

Product Information

81096-1-PBS targets YAP1 as part of a matched antibody pair:

MP00309-1: 81096-1-PBS capture and 81099-1-PBS detection (validated in Sandwich ELISA)

MP00309-2: 81096-1-PBS capture and 81087-1-PBS detection (validated in Sandwich ELISA)

Unconjugated rabbit recombinant monoclonal antibody in PBS only (BSA and azide free) storage buffer at a $concentration of 1\,mg/mL, ready for conjugation. Created using Proteintech's proprietary in-house recombinant$ technology. Recombinant production enables unrivalled batch-to-batch consistency, easy scale-up, and future security of supply.

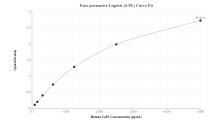
This conjugation ready format makes antibodies ideal for use in many applications including: ELISAs, multiplex assays requiring matched pairs, mass cytometry, and multiplex imaging applications. Antibody use should be optimized by the end user for each application and assay.

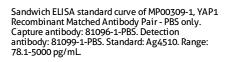
Storage


Storage: Store at -80°C. Storage Buffer: PBS Only

in USA), or 1(312) 455-8498 (outside USA)

Selected Validation Data







Sandwich ELISA standard curve of MP00309-2, YAP1 Recombinant Matched Antibody Pair - PBS only. Capture antibody: 81096-1-PBS. Detection antibody: 81087-1-PBS. Standard: Ag4510. Range: 78.1-5000 pg/mL