For Research Use Only

p38 MAPK Recombinant antibody, PBS Only (Detector)

Catalog Number:80821-4-PBS



Purification Method:

Protein A purification

CloneNo.:

240181A2

Basic Information

Catalog Number: GenBank Accession Number:

80821-4-PBS BC031574

Size: GeneID (NCBI): 100ug, Concentration: 1 mg/ml by 1432

Nanodrop; UNIPROT ID: Source: Q16539

Isotype: mitogen-activated protein kinase 14

Full Name:

IgG Calculated MW:
Immunogen Catalog Number: 360 aa, 41 kDa

AG5115

Rabbit

Applications

Tested Applications:

Cytometric bead array, Indirect ELISA

Species Specificity:

human

Product Information

80821-4-PBS targets p38 MAPK as part of a matched antibody pair:

MP00437-2: 80821-5-PBS capture and 80821-4-PBS detection (validated in Cytometric bead array)

MP00437-3: 80821-7-PBS capture and 80821-4-PBS detection (validated in Cytometric bead array)

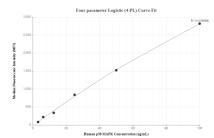
Unconjugated rabbit recombinant monoclonal antibody in PBS only (BSA and azide free) storage buffer at a concentration of 1 mg/mL, ready for conjugation. Created using Proteintech's proprietary in-house recombinant technology. Recombinant production enables unrivalled batch-to-batch consistency, easy scale-up, and future security of supply.

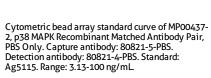
This conjugation ready format makes antibodies ideal for use in many applications including: ELISAs, multiplex assays requiring matched pairs, mass cytometry, and multiplex imaging applications. Antibody use should be optimized by the end user for each application and assay.

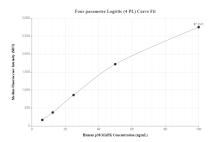
Storage

Storage: Store at -80°C. Storage Buffer: PBS Only

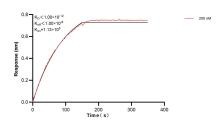
Selected Validation Data







Cytometric bead array standard curve of MP00437-3, p38 MAPK Recombinant Matched Antibody Pair, PBS Only. Capture antibody: 80821-7-PBS. Detection antibody: 80821-4-PBS. Standard: Ag5115. Range: 6.25-100 ng/mL



Biolayer interferometry (BLI) kinetic assay of 80821-4-PBS against Human p38 MAPK was performed. The affinity constant is below 1 pM.