## For Research Use Only

## TACSTD2 Monoclonal antibody, PBS Only (Capture/Detector)

Catalog Number:68141-3-PBS




Basic Information	Catalog Number: 68141-3-PBS	GenBank Accession Number: BC 009409	Purification Method: Protein G Magarose purification
	Size: 100ug , Concentration: 1 mg/ml by Nanodrop; Source: Mouse Isotype: IgG1	GeneID (NCBI): 4070 UNIPROT ID: P09758 Full Name:	CloneNo.: 4B6F7
		Immunogen Catalog Number: AG25775	Calculated MW: 36 kDa
	Applications	Tested Applications: Cytometric bead array, Indirect ELIS	A
Species Specificity: human			
Product Information	68141-3-PBS targets TACSTD2 as pa	rt of a matched antibody pair:	
	MP51057-1: 68141-2-PBS capture and 68141-3-PBS detection (validated in Cytometric bead array)		
	MP51057-3: 68141-5-PBS capture and 68141-3-PBS detection (validated in Cytometric bead array)		
	MP51057-4: 68141-3-PBS capture and 68141-4-PBS detection (validated in Cytometric bead array)		
	Unconjugated mouse monoclonal antibody pair in PBS only (BSA and azide free) storage buffer at a concentration of 1 mg/mL, ready for conjugation.		
		s cytometry, and multiplex imaging	pplications including: ELISAs, multiplex gapplications.Antibody use should be
Storage	Storage: Store at -80°C. Storage Buffer: PBS Only		


For technical support and original validation data for this product please contact:T: 1 (888) 4PTGLAB (1-888-478-4522) (toll free<br/>in USA), or 1(312) 455-8498 (outside USA)E: proteintech@ptglab.comW: ptglab.comW: ptglab.com

This product is exclusively available under Proteintech Group brand and is not available to purchase from any other manufacturer.


## Selected Validation Data



Cytometric bead array standard curve of MP51057-1, TACSTD2 Monoclonal Matched Antibody Pair, PBS Only. Capture antibody: 68141-2-PBS. Detection antibody: 68141-3-PBS. Standard:Ag25775. Range: 0.195-200 ng/mL



Cytometric bead array standard curve of MP51057-3, TACSTD2 Monoclonal Matched Antibody Pair, PBS Only. Capture antibody: 68141-5-PBS. Detection antibody: 68141-3-PBS. Standard:Ag25775. Range: 0.781-50 ng/mL



Cytometric bead array standard curve of MP51057-4, TACSTD2 Monoclonal Matched Antibody Pair, PBS Only. Capture antibody: 68141-3-PBS. Detection antibody: 68141-4-PBS. Standard:Ag25775. Range: 0.781-200 ng/mL