For Research Use Only

## GM130;GOLGA2 Monoclonal antibody, PBS Only (Detector)

Proteintech®
Antibodies | ELISA kits | Proteins
www.ptglab.com

**Purification Method:** 

CloneNo.:

1E12A4

Protein G Magarose purification

Catalog Number: 66662-3-PBS

**Basic Information** 

Catalog Number: GenBank Accession Number: 66662-3-PBS BC014188

66662-3-PBS BC014188
Size: GeneID (NCBI):

100ug, Concentration: 1 mg/ml by 2801

Nanodrop; UNIPROT ID:
Source: Q08379
Mouse Full Name:

Isotype: golgi autoantigen, golgin subfamily

lgG1 a, 2

Immunogen Catalog Number: Calculated MW: AG1848 111 kDa

**Applications** 

Tested Applications:

Cytometric bead array, Indirect ELISA

Species Specificity:

human

**Product Information** 

66662-3-PBS targets GM130;GOLGA2 as part of a matched antibody pair:

MP51313-1: 66662-1-PBS capture and 66662-3-PBS detection (validated in Cytometric bead array)

MP51313-2: 66662-1-PBS capture and 66662-3-PBS detection (validated in Cytometric bead array)

MP51313-3: 66662-4-PBS capture and 66662-3-PBS detection (validated in Cytometric bead array)


Unconjugated mouse monoclonal antibody pair in PBS only (BSA and azide free) storage buffer at a concentration of 1 mg/mL, ready for conjugation.


This conjugation ready format makes antibodies ideal for use in many applications including: ELISAs, multiplex assays requiring matched pairs, mass cytometry, and multiplex imaging applications. Antibody use should be optimized by the end user for each application and assay.


Storage

Storage: Store at -80°C. Storage Buffer: PBS Only

## **Selected Validation Data**







Cytometric bead array standard curve of MP51313-1, GM130;GOLGA2 Monoclonal Matched Antibody Pair, PBS Only. Capture antibody: 66662-1-PBS. Detection antibody: 66662-3-PBS. Standard:Ag1848. Range: 0.781-100 ng/mL

Cytometric bead array standard curve of MP51313-2, GM130;GOLGA2 Monoclonal Matched Antibody Pair, PBS Only. Capture antibody: 66662-1-PBS. Detection antibody: 66662-3-PBS. Standard:Ag1848. Range: 0.781-100 ng/mL

Cytometric bead array standard curve of MP51313-3, GM130; GOLGA2 Monoclonal Matched Antibody Pair, PBS Only. Capture antibody: 66662-4-PBS. Detection antibody: 66662-3-PBS. Standard:Ag1848. Range: 0.391-100 ng/mL.