## For Research Use Only

## CD83 Monoclonal antibody, PBS Only (Detector)

Catalog Number: 60744-2-PBS



**Basic Information** 

Catalog Number: GenBank Accession Number:

BC030830

**Purification Method:** 

60744-2-PBS

GeneID (NCBI):

Protein G Magarose purification

Size:

100ug, Concentration: 1 mg/ml by 9308 CloneNo.: 2C2A2

Nanodrop;

**ENSEMBL Gene ID:** 

Source:

ENSG00000112149

Mouse Isotype: **UNIPROT ID:** Q01151

lgG1

Full Name: CD83 molecule

Immunogen Catalog Number: AG27435

Calculated MW:

205 aa, 23 kDa

**Applications** 

**Tested Applications:** 

Cytometric bead array, Indirect ELISA

Species Specificity:

human

**Product Information** 

60744-2-PBS targets CD83 as part of a matched antibody pair:

MP51077-1: 60744-1-PBS capture and 60744-2-PBS detection (validated in Cytometric bead array)

MP51077-2: 60744-3-PBS capture and 60744-2-PBS detection (validated in Cytometric bead array)

MP51077-3: 60744-4-PBS capture and 60744-2-PBS detection (validated in Cytometric bead array)

Unconjugated mouse monoclonal antibody pair in PBS only (BSA and azide free) storage buffer at a concentration of 1 mg/mL, ready for conjugation.


This conjugation ready format makes antibodies ideal for use in many applications including: ELISAs, multiplex assays requiring matched pairs, mass cytometry, and multiplex imaging applications. Antibody use should be optimized by the end user for each application and assay.

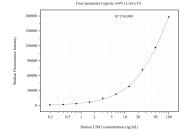
Storage


Storage: Store at -80°C. Storage Buffer: PBS Only

in USA), or 1(312) 455-8498 (outside USA)

## **Selected Validation Data**







Cytometric bead array standard curve of MP51077-1, CD83 Monoclonal Matched Antibody Pair, PBS Only. Capture antibody: 60744-1-PBS. Detection antibody: 60744-2-PBS. Standard:Ag27435. Range: 0.098-25 ng/mL

Cytometric bead array standard curve of MP51077-2, CD83 Monoclonal Matched Antibody Pair, PBS Only. Capture antibody: 60744-3-PBS. Detection antibody: 60744-2-PBS. Standard:Ag27435. Range: 0.195-100 ng/mL

Cytometric bead array standard curve of MP51077-3, CD83 Monoclonal Matched Antibody Pair, PBS Only. Capture antibody: 60744-4-PBS. Detection antibody: 60744-2-PBS. Standard:Ag27435. Range: 0.195-100 ng/mL