For Research Use Only

STAMBPL1 Polyclonal antibody

Catalog Number:27315-1-AP 1 Publications



Basic Information	Catalog Number: 27315-1-AP	GenBank Accession Number: BC010846	Purification Method: Antigen affinity purification		
	Size: 150ul , Concentration: 500 µg/ml by Nanodrop and 333 µg/ml by Bradford method using BSA as the standard;	GeneID (NCBI): 57559 Full Name: STAM binding protein-like 1	Recommended Dilutions: WB 1:1000-1:8000 IHC 1:50-1:500		
	Source: Rabbit	Observed MW: 50 kDa			
	lsotype: IgG	-			
	Immunogen Catalog Number: AG26308				
Applications	Tested Applications:	Positive	Positive Controls:		
	IHC, WB, ELISA Cited Applications:		WB : A549 cells, HeLa cells, MCF-7 cells, human testi tissue, Jurkat cells		
	WB Species Specificity:	IHC : hun	IHC : human liver tissue, human colon tissue		
	human Cited Species: human				
	Note-IHC: suggested antigen retrieval with TE buffer pH 9.0; (*) Alternatively, antigen retrieval may be performed with citrate buffer pH 6.0				

Background Information


Notable Publications	Author	Pubmed ID	Journal	Application
	Xiang Yang	37393834	Transl Oncol	WB
Storage	Storage Buffer:	for one year after shipment. m azide and 50% glycerol p		

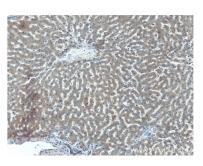
Il sizes contain 0.1% BSA

For technical support and original validation data for this product please contact: T: 1 (888) 4PTGLAB (1-888-478-4522) (toll free E: proteintech@ptglab.com in USA), or 1(312) 455-8498 (outside USA) W: ptglab.com

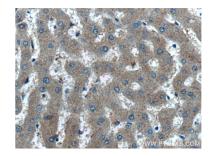
This product is exclusively available under Proteintech Group brand and is not available to purchase from any other manufacturer.

Selected Validation Data





Immunohistochemical analysis of paraffinembedded human liver tissue slide using 27315-1-AP (STAMBPL1 antibody) at dilution of 1:200 (under 10x lens).



Immunohistochemical analysis of paraffinembedded human liver tissue slide using 27315-1-AP (STAMBPL1 antibody) at dilution of 1:200 (under 40x lens).

